

An Ovivo Company

VAREC BIOGAS 247 Series
HIGH PRESSURE MANUAL DRIP TRAP

The 247 Series High Pressure Manually Operated Drip Traps are designed for collection and safe removal of condensate from high pressure gas piping.

#### Introduction

Condensate removal from gas piping systems is necessary to protect piping and equipment from possible damage caused by corrosion or water hammer. In addition, water lying in low spots in piping can restrict gas flow resulting in increased pressure drop within the system. In addition to all low spots, Varec Biogas drip traps should be installed frequently along horizontal piping runs for convenient removal of accumulated condensate.

The Varec Biogas 247 Series Drip Trap is suitable for working pressure up to 100 psig (688 kPa). For systems with lower pressure ratings, see the product data sheet for Varec Biogas 246 Series Low Pressure Drip Traps.

The 247D Low Profile High Pressure Drip Trap is also rated for a maximum working pressure of 100 psig (688 kPa). This unit is typically installed at low points in the gas piping downstream of booster or compressors. The 247D is ideal for blower and compressor skids because it can be installed low to the ground while providing a larger reservoir for condensate collection. It is also perfect for use with multi-stage compressors where the water must be drained from two chambers with different pressures.





## Operation

The Varec Biogas 247 Series Drip Trap is designed to prevent gas from escaping while draining. The double-seal ball plug valves and locking lever, isolate the gas line connection before opening the drain port.

Condensate accumulates in the drip trap reservoir and is drained manually by operating the valve handles. When all accumulated condensate has been drained, the handles are returned to the "fill" position and locked in place.

## **Design Features**

- · Double seal ball plug valves
- · Low profile, dual chamber design
- 100 PSIG (688 kPa) working pressure
- · 4 & 6 Qt. capacity reservoir
- Dual chamber capacity: 10, 15 & 20 Qt.
- · Locking lever secures handle position
- All 316 SS option available

# **Specifications**

### **Connections**

Inlet and Outlet 1" NPT Threaded

# Maximum Working Pressure

100 psig (688 kPa)

### **Reservoir Sizes**

4.0 Quart (3.8 L) 6.0 Quart (5.7 L)

# Low Profile, Dual Chamber Design

10 Quart per Chamber 15 Quart per Chamber 20 Quart per Chamber

#### **Materials**

Body, Cover Plate, Disc & Handle Carbon Steel Body

Ball Valves include Carbon Steel Body with SS Trim

# Low Profile, Dual Chamber Design

Carbon Steel Body

Epoxy Coated External Surface (Standard)

## **Internal Parts & Hardware**

Ball Valves are Carbon Steel with SS Trim

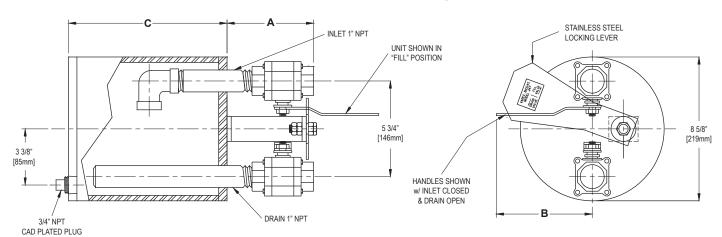
## **Optional**

All 316 SS Construction

# Dimensions and Weight, inches [mm] and lbs. (kg)

wodei	24/4	24/6	24/41	24/61
Α	4 <sup>7</sup> / <sub>8</sub> [123]	4 <sup>7</sup> / <sub>8</sub> [123]	5 <sup>3</sup> / <sub>16</sub> [131]	5 <sup>3</sup> / <sub>16</sub> [131]
В	5 <sup>1</sup> / <sub>8</sub> [130]	5 <sup>1</sup> / <sub>8</sub> [130]	5 <sup>3</sup> / <sub>4</sub> [146]	5 <sup>3</sup> / <sub>4</sub> [146]
С	9 <sup>1</sup> / <sub>2</sub> [241]	13 <sup>5</sup> / <sub>8</sub> [346]	9 <sup>1</sup> / <sub>2</sub> [241]	13 <sup>5</sup> / <sub>8</sub> [346]
Shipping Weight	45 (20)	55 (25)	45 (20)	55 (25)

#### 247 REFERENCE DRAWING



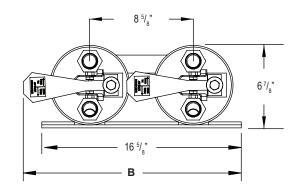
## **Ordering Information**

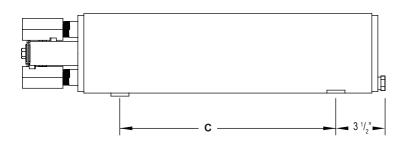
Model 247	<b>Description</b> High Pressure Manual Drip Trap			
	<b>Code</b> 4 6	Reservoir Size 4.0 Quart (3.8 L) 6.0 Quart (5.7L)		
		Code *	For Local Control Panel Use Leave blank for Carbon Steel, Ball Valves with Carbon Steel Body & SS trim All 316 SS	
247	6	*	(Example)	

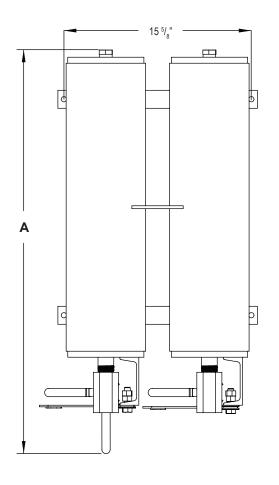
Example: 6 Quart High Pressure Manual Drip Trap, Carbon Steel, Ball Valves with Carbon Steel Body and SS Trim

# **Specifications**

Dimensions and Weights, inches [mm] and lbs. (kg) Capacity 10 15 20				
Α	Maximum	33 <sup>5</sup> / <sub>8</sub>	45 <sup>5</sup> / <sub>8</sub>	57 <sup>5</sup> / <sub>8</sub>
	Length	[854]	[1159]	[1464]
В	Maximum Width	18 <sup>1</sup> / <sub>8</sub> [460]	18 <sup>1</sup> / <sub>8</sub> [460]	18 <sup>1</sup> / <sub>8</sub> [460]
С	Anchor Hole	18	30	42
	Separation	[457]	[762]	[1067]
	Shipping	118	137	156
	Weight	(53.6)	(62.3)	(70.9)







# **247D REFERENCE DRAWING**

NOTE: Consult factory if special vessel dimensions are required.

# **Ordering Information**

Model 247D	<b>Descrip</b> High Press	<b>tion</b> sure Manual Low Profile Dual Chamber Drip Trap, 100 psig Max Working Pressure
	Code	Size
	10C	10 Quart per Chamber Capacity Epoxy Coated Steel
	10S	10 Quart per Chamber Capacity 316 SS
	15C	15 Quart per Chamber Capacity Epoxy Coated Steel
	15S	15 Quart per Chamber Capacity 316 SS
	20C	20 Quart per Chamber Capacity Epoxy Coated Steel
	20S	20 Quart per Chamber Capacity 316 SS
247D	15S	(Example)